


# LISTA DE APLICACIONES - BUYERS GUIDE

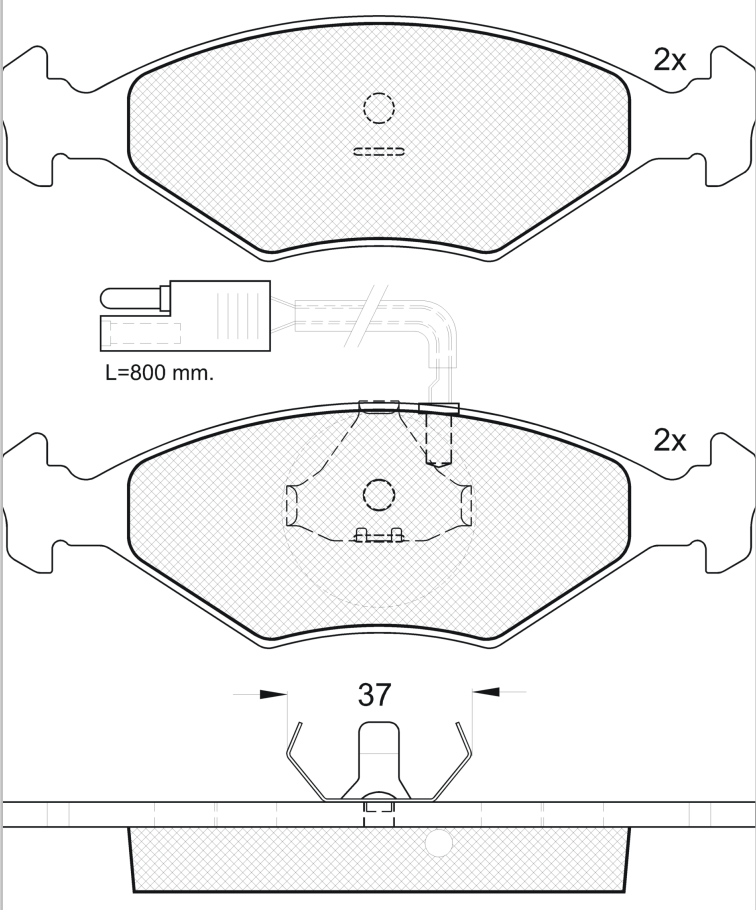
## 140927



8 424073 015020


Qty: 639      Weight: 1.270

O.E.M.	MAKE
5 882 985	FIAT
5 888 529	FIAT
7 077 414	INNOCENTI



## 140927

**E 90R-01109/165**



 Ate - Teves

151.4x49.3x18

WVA
21193
21195

MAKE
FIAT
INNOCENTI



Trac.	CC	Kw	CV		
					Front / Rear

## FIAT

### CITYVAN 01.86-

						Van (LCVs-N1 Segment)			
1.5	01/86-	Gasolina	FWD	1495	60	81	01.86-		■
1.7 D	01/88-	Diesel	RWD	1695	43	59	01.86-		■

### DUNA / PRÈMIO (146\_) 01.87-12.91

						Saloon (Compact car-C Segment)			
1.1 (146 A4.048)		Gasolina	FWD	1116	43	58	07.91-07.96		■
60 1.1 (146 A6.000)		Gasolina	FWD	1116	43	58	01.87-12.91		■
70 1.3 (146 A5.000)		Gasolina	FWD	1301	49	67	01.87-12.91		■
1.7 DS (149 B3.000)		Diesel	FWD	1698	44	60	01.87-12.91		■

### DUNA Weekend / PRÈMIO (146\_) 01.87-10.01

						Estate (Compact car-C Segment)			
60 1.1 (146 A6.000)		Gasolina	FWD	1116	43	58	01.87-12.91		■
70 1.3 (146 A5.000)		Gasolina	FWD	1301	49	67	01.87-12.91		■
1.7 DS (146 B2.000)		Diesel	FWD	1698	44	60	01.87-12.91		■
1.7 DS (149 B3.000)		Diesel	FWD	1698	44	60	01.87-12.91		■

### ELBA (146\_) 10.85-12.97

						Estate (Compact car-C Segment)			
1.3 (127 A2.011)		Gasolina	FWD	1297	43	58	04.86-12.93		■
1.3		Gasolina	FWD	1298	43	58	04.91-10.93		■
1.3 (146 A5.000)		Gasolina	FWD	1301	49	67	04.91-02.95		■
1.4 (146 D5.000)		Gasolina	FWD	1372	49	67	10.93-02.95		■
1.5 (149 C1.000)		Gasolina	FWD	1498	49	67	01.92-12.96		■
1.5 (149 C1.000)		Gasolina	FWD	1498	52	71	04.86-10.92		■
1.5 (149 C1.000)		Gasolina	FWD	1498	55	75	01.92-12.96		■
1.6 (159 A3.000)		Gasolina	FWD	1581	62	84	04.89-12.93		■
1.6 (146 C6.000)		Gasolina	FWD	1581	69	94	01.94-12.96		■

# LISTA DE APLICACIONES - BUYERS GUIDE

1.6 (146 D6.000)		Gasolina	FWD	1581	69	94	01.94-12.96	■
1.3 D		Diesel	FWD	1301	33	45	04.86-10.92	■
1.7 D (146 B2.000)		Diesel	FWD	1698	42	57	04.91-10.97	■
1.7 D (146 B2.000)		Diesel	FWD	1698	43	58	04.89-12.96	■
<b>PENNY (257_) 01.86-12.90</b>					<b>Estate Van (Supermini car-B Segment)</b>			
1.1 (146 A6.000)		Gasolina	FWD	1116	43	58	01.86-12.90	■
1.3	01/86-	Gasolina	FWD	1295	51	70	01.86-	■
1.3 (146 A5.000)		Gasolina	FWD	1301	49	67	01.86-12.90	■
1.5	01/86-	Gasolina	FWD	1495	60	81	01.86-	■
1.3 D	01/86-	Diesel	RWD	1295	32	44	01.86-	■
1.3 D (146 B1.000)		Diesel	FWD	1301	33	45	04.86-12.88	■
1.7 D	01/88-	Diesel	RWD	1695	43	59	01.86-	■
1.7 D (149 B3.000)		Diesel	FWD	1698	44	60	01.86-12.90	■
<b>INNOCENTI</b>								
<b>ELBA 08.91-12.96</b>					<b>Estate (Supermini car-B Segment)</b>			
1.3 (146CW) (146 A5.000)		Gasolina	FWD	1301	49	67	08.91-12.96	■
1.4 i.e. (146EN, 146EQ) (146 C5.000)		Gasolina	FWD	1372	49	67	09.94-12.96	■
1.4 i.e. (146EN, 146EQ) (146 D5.000)		Gasolina	FWD	1372	49	67	09.94-12.96	■
1.5 i.e. (146C9) (149 C1.000)		Gasolina	FWD	1498	55	75	08.92-09.94	■
1.6 i.e. (146EO, 146ER) (146 C6.000)		Gasolina	FWD	1580	55	75	09.94-12.96	■
1.6 i.e. (146EO, 146ER) (146 D6.000)		Gasolina	FWD	1580	55	75	09.94-12.96	■
1.7 D (146DI, 146EI) (146 B2.000)		Diesel	FWD	1697	42	57	08.91-12.96	■
<b>MILLE 01.80-</b>					<b>Hatchback (Supermini car-B Segment)</b>			
1.0	01/93-	Gasolina	FWD	995	35	47	01.80-	■