


LISTA DE APLICACIONES - BUYERS GUIDE

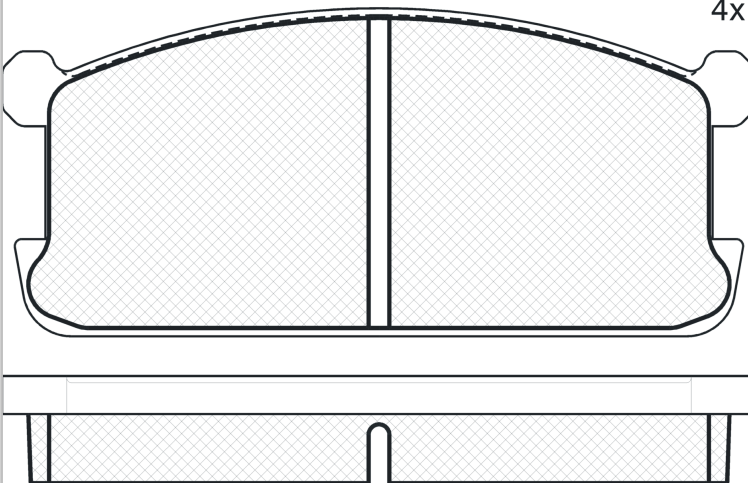
180286



8 424073 017369


Qty: 300 Weight: 1.100

O.E.M.	MAKE
MB 134 815	MITSUBISHI
MB 151 323	MITSUBISHI
MB 151 324	MITSUBISHI
MB 193 216	MITSUBISHI
MB 377 821	MITSUBISHI
XB 377 821	MITSUBISHI



4x

180286



Sumitomo

109.1x47.6x15.5

WVA
20724

MAKE
MITSUBISHI



Trac.	CC	Kw	CV		
					
				Front / Rear	

MITSUBISHI									
GALANT IV (A16_) 09.80-05.84						Saloon (Compact car-C Segment)			
1.6 GLX (A161A) (4G32)		Gasolina	RWD	1597		55	75	09.80-05.84	■
GALANT IV Station Wagon (A16_V) 09.80-05.84						Estate (Compact car-C Segment)			
1.6 GLX (A161V) (4G32)		Gasolina	RWD	1597		55	75	09.80-05.84	■
LANCER II (A17_) 09.79-02.83						Saloon (Supermini car-B Segment)			
1.2 (A171) (4G11)		Gasolina	RWD	1244		40	54	01.80-12.81	■
1.4 GLX (A172) (4G12)	01/81-	Gasolina	RWD	1410		50	68	09.79-02.83	■
1.6 (A174) (4G32 GS)	01/81-	Gasolina	RWD	1597		60	82	09.79-02.83	■
1.6 (A174) (4G32 GS)		Gasolina	RWD	1597		62	84	01.81-02.83	■
SAPORO (A16_A) 08.80-09.84						Coupe (Supermini car-B Segment)			
1.6 GLX (A161A) (4G32)		Gasolina	RWD	1597		55	75	08.80-09.84	■
SIGMA (GE) 09.78-12.80						Estate (Compact car-C Segment)			
2.0 GL	01/80-	Gasolina	FWD	1995		54	74	09.78-	■
SIGMA (GE) 10.77-12.80						Saloon (Compact car-C Segment)			
2.0 GL	01/80-	Gasolina	FWD	1995		54	74	10.77-	■