


LISTA DE APLICACIONES - BUYERS GUIDE

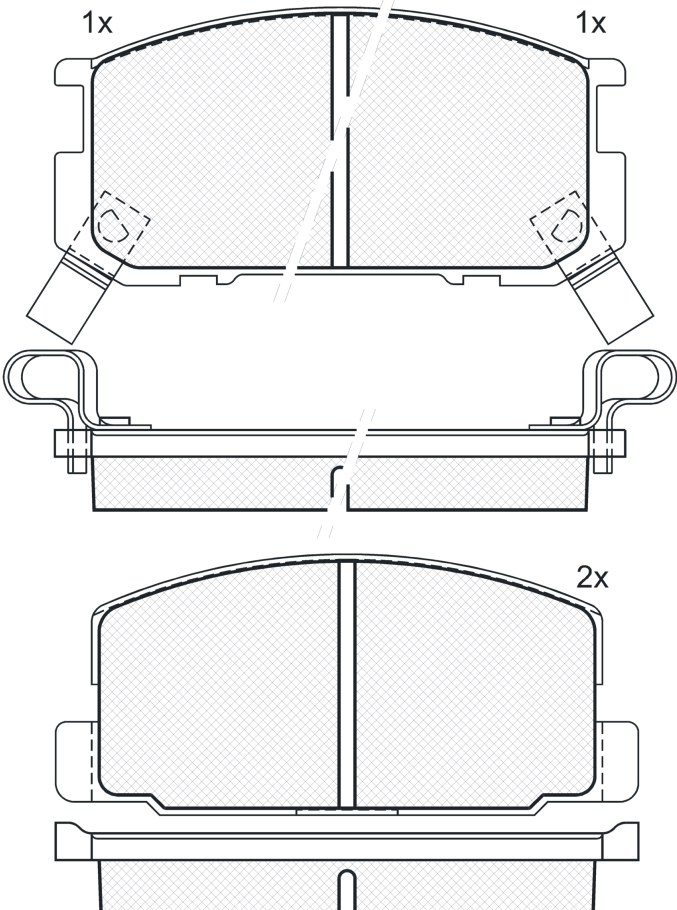
180605




8 424073 018328

Qty: 300 Weight: 1.090

O.E.M.	MAKE
04465-12430	TOYOTA
04465-14050	TOYOTA
04491-12093	TOYOTA
04491-12130	DAIHATSU
04491-12200	TOYOTA



180605



Akebono

106.78x52.17x15
108.94x48.87x15

WVA	FMSI
20856	D282-7184
20867	
20875	

MAKE	
DAIHATSU	
TOYOTA	



Trac.	CC	Kw	CV		
					
					Front / Rear

DAIHATSU

CHARMANT II (A) 10.81-07.87

Saloon (Compact car-C Segment)

1.6 (A60) (4A)	Gasolina	RWD	1587	61	83	08.83-07.87	■
----------------	----------	-----	------	----	----	-------------	---

TOYOTA

CARINA II-III (_A6_) 03.81-09.83

Estate (Compact car-C Segment)

1.8 (TA62_, TA62R) (3T-C)	Gasolina	RWD	1770	57	78	08.82-12.82	■
---------------------------	----------	-----	------	----	----	-------------	---

CARINA II-III (TA4_, TA6_) 05.73-09.83

Saloon (Compact car-C Segment)

1.8 (TA62_, TA62) (3T)	01/81-	Gasolina	RWD	1770	57	78	01.78-05.83	■
1.8 (TA62_, TA62) (3T-C)	01/81-	Gasolina	RWD	1770	57	78	01.78-05.83	■
1.8 (TA63) (3T)		Gasolina	RWD	1770	62	84	08.81-09.83	■
1.8 (TA63) (3T-C)		Gasolina	RWD	1770	62	84	08.81-09.83	■

CELICA II (_A4_) 08.77-07.81

Hatchback (Sports car-S Segment)

1.6 ST (TA40_, TA40R) (2TB)	Gasolina	RWD	1588	63	86	08.77-07.81	■
1.6 ST (TA40_, TA40R) (2T)	Gasolina	RWD	1588	66	90	02.79-07.81	■

CELICA III (_A6_) 08.81-12.85

Coupe (Sports car-S Segment)

1.6 (AA63_, AA63R) (4A-GE)	Gasolina	RWD	1587	91	124	12.83-12.85	■
----------------------------	----------	-----	------	----	-----	-------------	---

COROLLA V (_E8_) 05.82-05.89

Hatchback (Supermini car-B Segment)

1.6	Gasolina	FWD	1587	85	116	05.85-04.87	■
-----	----------	-----	------	----	-----	-------------	---

COROLLA V / COROLLA SPRINTER (AE86) 05.83-07.87

Coupe (Supermini car-B Segment)

1.6 SR (AE86) (4A-C)	Gasolina	RWD	1587	57	78	05.83-04.87	■
1.6 SR	Gasolina	FWD	1587	58	79	08.83-04.85	■
1.6 16V (AE86_, AE86) (4A-GEC)	Gasolina	RWD	1587	85	115	12.85-04.87	■

LISTA DE APLICACIONES - BUYERS GUIDE

1.6 GT 16V (AE86) (4A-GE)		Gasolina	RWD	1587	91	124	08.83-07.87	■
1.6 GTi Twin Cam (AE86_, AE86)		Gasolina	RWD	1587	96	131	06.83-07.87	■
COROLLA V Compact (E8B) 08.84-05.88					Hatchback (Supermini car-B Segment)			
1.6		Gasolina	FWD	1587	85	116	05.85-04.87	■
1.6 GT 16V (AE82_) (4A-GEL)		Gasolina	FWD	1587	89	121	08.85-08.87	■
CORONA VI (_T1_) 10.79-12.83					Saloon (Large family car-D Segment)			
1.6 SD, GL	01/82-	Gasolina	FWD	1595	55	75	10.79-	■
1.8	01/82-	Gasolina	FWD	1795	55	75	10.79-	■
2.0 DLX	01/84-	Gasolina	FWD	1995	65	88	10.79-	■
2.4 Csi, Cxi	01/84-	Gasolina	FWD	2395	68	92	10.79-	■
CORONA VII (_T14_) 08.83-08.88					Estate (Large family car-D Segment)			
2.0	01/84-	Gasolina	FWD	1995	65	88	08.83-	■
CORONA VII (_T14_, _T15_, _T16_) 01.82-08.88					Saloon (Large family car-D Segment)			
2.0 D		Diesel	RWD	1974	54	73	01.84-08.88	■
SPRINTER V 06.83-07.87					Coupe (Compact executive car-D Segment)			
1.6 GTi (AE86)		Gasolina	FWD	1587	91	124	10.84-07.87	■
SPRINTER V 06.83-07.87					Hatchback (Compact executive car-D Segment)			
1.6 GTi		Gasolina	FWD	1587	91	124	10.84-07.87	■
1.6 GTi		Gasolina	FWD	1587	96	131	06.83-07.87	■