


LISTA DE APLICACIONES - BUYERS GUIDE

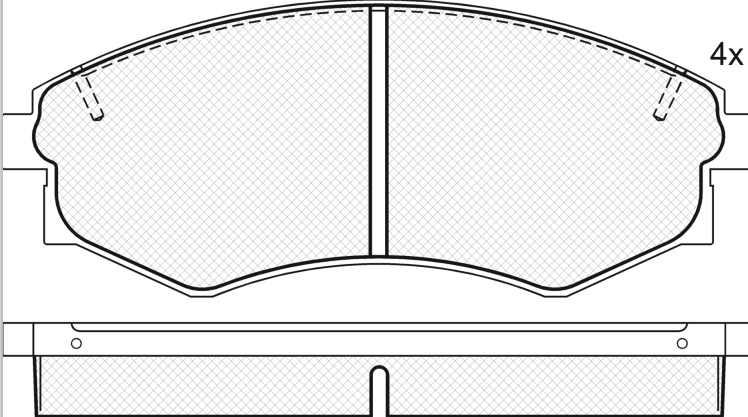
181097




8 424073 017956

Qty: 300 Weight: 1.584

O.E.M.	MAKE
58101-29B10	HYUNDAI



181097



E 90R-01111/318

Sumitomo

137x53.9x17

WVA	FMSI
21725	D449-7329 D747-7329

MAKE

HYUNDAI



Trac.	CC	Kw	CV		
					
				Front / Rear	

HYUNDAI

ELANTRA / LANTRA (J1) 01.90-06.95						Hatchback (Compact car-C Segment)			
1.5 GL, GLS	01/90-	Gasolina	FWD	1495	63	86	01.90-		■
LANTRA / ELANTRA (J-1) 10.90-11.95						Saloon (Compact car-C Segment)			
1.6 i.e. 16V (G4CR)		Gasolina	FWD	1596	78	106	10.90-11.95		■
1.6 i.e. 16V (G4CR)	01/95-	Gasolina	FWD	1596	84	114	10.90-11.95		■
1.8 i.e. 16V (G4CN)		Gasolina	FWD	1836	93	127	10.90-11.95		■
SONATA II (Y-2) 09.88-12.93						Saloon (Executive car-E Segment)			
1.8 i (G4CM)		Gasolina	FWD	1796	70	95	09.88-10.93		■
2.0 i (G4CP)		Gasolina	FWD	1997	74	101	09.88-08.91		■
2.0 i (G4CP)		Gasolina	FWD	1997	80	109	01.91-10.93		■
2.0 i 16V (G4CP-D)		Gasolina	FWD	1997	96	130	01.91-10.93		■
2.4 i (G4CS)		Gasolina	FWD	2351	83	113	09.88-08.91		■
3.0 i V6 (G6AT)		Gasolina	FWD	2972	107	145	01.91-10.93		■
SONATA III (Y-3) 07.92-12.00						Saloon (Executive car-E Segment)			
1.8 i (G4CM)	-12/96	Gasolina	FWD	1796	72	98	05.93-06.98		■
2.0 i (G4CP)		Gasolina	FWD	1997	77	105	06.94-08.96		■
2.0 i 16V (G4CP-D)	-12/96	Gasolina	FWD	1997	102	139	05.93-06.98		■
3.0 i V6 (G6AT)	-12/96	Gasolina	FWD	2972	107	146	05.93-06.98		■
3.0 i V6 (G6DT)	-12/96	Gasolina	FWD	2972	107	146	05.93-06.98		■