

LISTA DE APLICACIONES - BUYERS GUIDE

181279

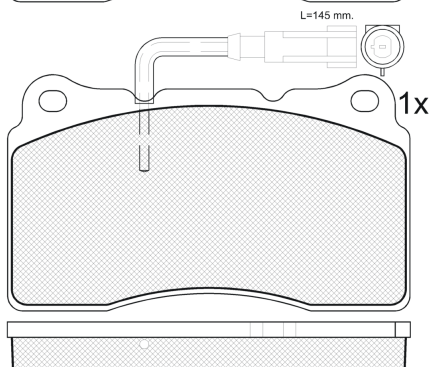
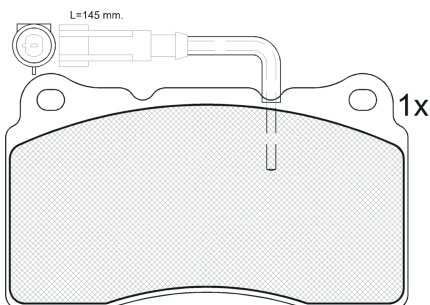
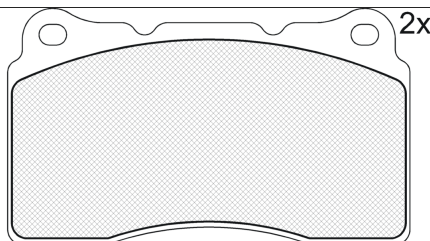


8 424073 058966

Qty: 300

Weight: 2.250

O.E.M.	MAKE
7 177 097 7	ALFA ROMEO
7 736 426 5	ALFA ROMEO
9 851 050	ALFA ROMEO
9 948 030	ALFA ROMEO



181279



90R-01111/209

Brembo

131.6x77.3x16

WVA

23092

23110

23111

MAKE

ALFA ROMEO



Trac.

CC

Kw

CV



Front / Rear

ALFA ROMEO

159 (939_) 06.05-12.12

Saloon (Compact executive car-D Segment)

1.8 Tbi (939.AXN1B) (939 B1.000)	Gasolina	FWD	1742	147	200	05.09-12.12	■
2.2 JTS (939AXB1B, 939AXB11) (939 A5.000)	Gasolina	FWD	2198	136	185	09.05-11.11	■
3.2 JTS (939AXG2B) (939 A.000)	Gasolina	FWD	3195	191	260	01.08-11.11	■
3.2 JTS Q4 (939AXH1B, 939AXG22) (939 A.000)	Gasolina	4WD	3195	191	260	12.05-11.11	■
1.9 JTDM 16V (939AXC1B, 939AXC12) (939 A2.000)	Diesel	FWD	1910	110	150	09.05-11.11	■
2.4 JTDM (939AXD12, 939AXD1B) (939 A3.000)	Diesel	FWD	2387	147	200	09.05-11.11	■
2.4 JTDM (939AXD) (939 A9.000)	Diesel	FWD	2387	154	210	07.07-11.11	■
2.4 JTDM Q4 (939AXMB2) (939 A9.000)	Diesel	4WD	2387	154	210	05.07-11.11	■

159 Sport Wagon (939_) 06.05-12.12

Estate (Compact executive car-D Segment)

1.8 Tbi (939BXN1B) (939 B1.000)	Gasolina	FWD	1742	147	200	07.09-11.11	■
2.2 JTS (939BXB1B, 939BXB11) (939 A5.000)	Gasolina	FWD	2198	136	185	03.06-11.11	■
3.2 JTS (939BXH1B) (939 A.000)	Gasolina	FWD	3195	191	260	02.08-11.11	■
3.2 JTS Q4 (939BXG2B, 939BXG22) (939 A.000)	Gasolina	4WD	3195	191	260	03.06-11.11	■
1.9 JTDM 16V (939BXC1B, 939BXC12) (939 A2.000)	Diesel	FWD	1910	110	150	03.06-11.11	■
2.4 JTDM (939BXD1B, 939BXD12) (939 A3.000)	Diesel	FWD	2387	147	200	03.06-11.11	■
2.4 JTDM (939.BXM1B) (939 A9.000)	Diesel	FWD	2387	154	210	05.07-12.12	■
2.4 JTDM Q4 (939BXM2B) (939 A9.000)	Diesel	4WD	2387	154	210	05.07-11.11	■

166 (936_) 09.98-06.07

Saloon (Executive car-E Segment)

2.0 V6 (936A3___) (AR 34102)	Gasolina	FWD	1996	151	205	09.98-10.00	■
------------------------------	----------	-----	------	-----	-----	-------------	---

LISTA DE APLICACIONES - BUYERS GUIDE

2.5 V6 24V (936A2___) (AR 34201)	Gasolina	FWD	2492	140	190	09.98-12.06	■
3.0 V6 24V (936A1000, 936A1001) (AR 34301)	Gasolina	FWD	2959	166	226	09.98-06.07	■
3.0 V6 24V (936A1000, 936A1001) (AR 34302)	Gasolina	FWD	2959	166	226	09.98-06.07	■
2.4 JTD (936AXD01, 936AXC00) (841 M.000)	Diesel	FWD	2387	120	163	10.03-06.07	■
2.4 JTD (936AXD01, 936AXC00) (841 N.000)	Diesel	FWD	2387	120	163	10.03-06.07	■
2.4 JTD (936AXC00, 936AXG00) (841 G.000)	Diesel	FWD	2387	129	175	10.03-06.07	■
2.4 JTD (936AXC00, 936AXG00) (841 H.000)	Diesel	FWD	2387	129	175	10.03-06.07	■
2.4 JTD (936AXC00) (841 M.000)	Diesel	FWD	2387	132	180	07.06-06.07	■
2.4 JTD (936AXC00, 936AXG00) (841 M.000)	Diesel	FWD	2387	136	185	07.05-06.07	■
2.4 JTD (936AXC00, 936AXG00) (936 B.000)	Diesel	FWD	2387	136	185	07.05-06.07	■
BRERA (939_) 01.06-05.11				Hatchback (Sports car-S Segment)			
1.8 TBi (939DXN1B) (939 B1.000)	Gasolina	FWD	1742	147	200	05.09-06.10	■
2.2 JTS (939.DXB11) (939 A5.000)	Gasolina	FWD	2198	136	185	01.06-05.11	■
3.2 JTS Q4 (939.DXG22) (939 A.000)	Gasolina	4WD	3195	191	260	01.06-05.11	■
2.0 JTDM (939DXQ1B) (844 A2.000)	Diesel	FWD	1956	120	163	03.08-06.10	■
2.4 JTDM 20V (939DXD1B, 939DXM1B) (939 A3.000)	Diesel	FWD	2387	147	200	01.06-03.11	■
2.4 JTDM 20V (939DXD1B, 939DXM1B) (939 A9.000)	Diesel	FWD	2387	154	210	05.07-03.11	■
SPIDER V (939_) 03.06-03.11				Convertible (Sports car-S Segment)			
2.2 JTS (939EXB1B, 939EXB11) (939 A5.000)	Gasolina	FWD	2198	136	185	03.06-03.11	■
3.2 JTS Q4 (939EXG2B, 939EXG22) (939 A.000)	Gasolina	4WD	3195	191	260	03.06-03.11	■
2.4 JTDM (939EXD1B, 939EXD12) (939 A3.000)	Diesel	FWD	2387	147	200	03.06-03.11	■
2.4 JTDM (939DXM1B, 939EXM1B) (939 A3.000)	Diesel	FWD	2387	154	210	03.08-03.11	■