


# LISTA DE APLICACIONES - BUYERS GUIDE

## 181371

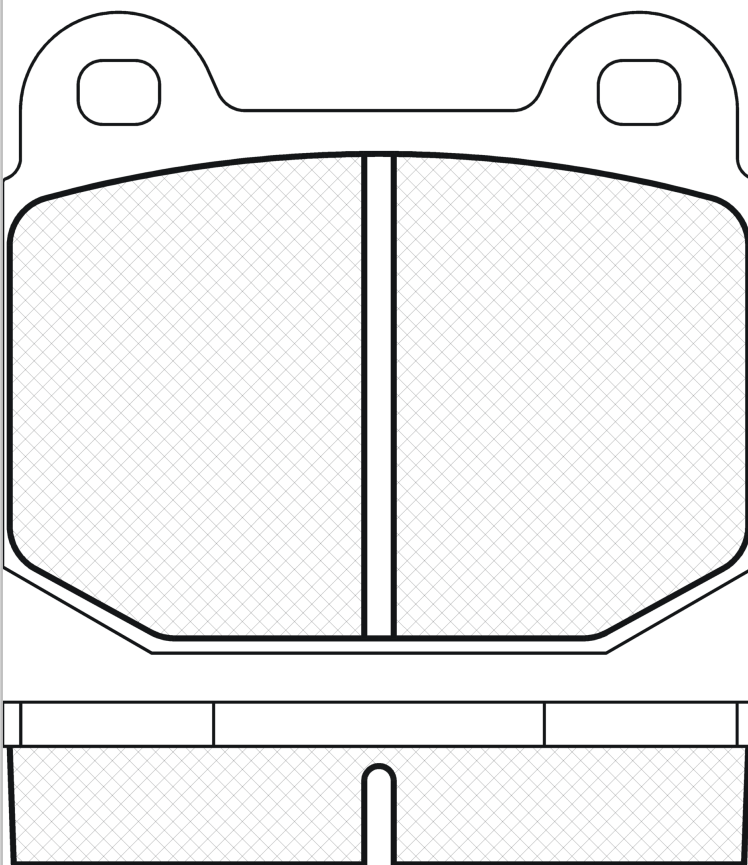


8 424073 081810


Qty: 300      Weight: 915

O.E.M.	MAKE
44060-12U87	NISSAN
48 01 292	OPEL
48 01 667	OPEL
91 990 58	VAUXHALL
93 181 525	OPEL
93 184 617	VAUXHALL
A117J-0084S	LOTUS
B117J-0084S	LOTUS

## 4x



## 181371



Ate - Teves

76.9x65.3x14.4

WVA	FMSI
20323	D109-8275
<b>MAKE</b>	
LOTUS	
NISSAN	
OPEL	
VAUXHALL	



Trac.	CC	Kw	CV		
					
				Front / Rear	

## LOTUS

ELISE 08.95-01.01						Convertible (Sports car-S Segment)		
111 S (18 K4K)		Gasolina	RWD	1796	107	146	03.99-11.00	■
ELISE II 11.00-						Convertible (Sports car-S Segment)		
1.8 (18 K4F)		Gasolina	RWD	1796	90	122	11.00-08.05	■
1.8 (2ZZ-GE)		Gasolina	RWD	1796	118	160	05.02-	■
1.8 (2ZZ-GE)		Gasolina	RWD	1796	140	190	11.02-	■
1.8 (2ZZ-GE)		Gasolina	RWD	1796	141	192	01.04-	■
ELISE 340 R 02.00-02.01						Convertible (Sports car-S Segment)		
1.8		Gasolina	RWD	1796	132	180	03.00-02.01	■
EXIGE I-II (SCC_) 05.00-06.12						Coupe (Sports car-S Segment)		
1.8 16V (2ZZ-GE)		Gasolina	RWD	1796	132	180	05.00-07.08	■
1.8 16V (2ZZ-GE)		Gasolina	RWD	1796	141	192	09.01-07.08	■
1.8 16V (2ZZ-GE)		Gasolina	RWD	1796	163	222	04.06-06.12	■
1.8 Cup 240 (2ZZ-GE)		Gasolina	RWD	1796	181	246	04.06-06.12	■
1.8 265 E (2ZZ-GE)		Gasolina	RWD	1796	197	268	08.06-06.12	■

## NISSAN

SKYLINE IX (R33) 07.93-07.00						Coupe (Executive car-E Segment)		
2.6 Twin Turbo 4x4 (BCNR33) (RB26DETT)		Gasolina	4WD	2569	206	280	07.94-09.99	■
SKYLINE X (R34) 01.98-02.08						Coupe (Executive car-E Segment)		
2.0 (HR34) (RB20DE)		Gasolina	RWD	1998	114	155	06.98-07.00	■
2.5 (ER34) (RB25DEH)		Gasolina	RWD	2498	147	200	06.98-07.00	■
2.5 4x4 (ENR34) (RB25DEH)		Gasolina	4WD	2498	147	200	06.98-07.00	■

# LISTA DE APLICACIONES - BUYERS GUIDE

2.6 Turbo 4x4 (RB26DETT)		Gasolina	4WD	2569	206	280	10.99-08.02	■
2.6 Turbo 4x4 (BNR34) (RB26DETT)		Gasolina	4WD	2569	245	333	01.99-02.08	■
<b>SKYLINE X (R34) 01.98-01.06</b>					<b>Saloon (Executive car-E Segment)</b>			
2.0 (HR34) (RB20DE)		Gasolina	RWD	1998	114	155	06.98-07.00	■
2.5 (ER34)		Gasolina	RWD	2498	147	200	06.98-07.00	■
2.5 4x4 (ENR34)		Gasolina	4WD	2498	147	200	06.98-07.00	■
2.6	01/97-	Gasolina	FWD	2595	206	280	01.98-	■
<b>OPEL</b>								
<b>SPEEDSTER (E01) 06.00-08.06</b>					<b>Convertible (Sports car-S Segment)</b>			
2.0 Turbo (R97) (Z 20 LET)	-12/05	Gasolina	RWD	1998	147	200	08.02-08.06	■
2.0		Gasolina	FWD	1998	162	220	10.03-08.06	■
2.2 (R97) (Z 22 SE)		Gasolina	RWD	2198	108	147	06.00-08.05	■
<b>VAUXHALL</b>								
<b>VX220 (E01) 09.00-07.05</b>					<b>Convertible (Sports car-S Segment)</b>			
2.0 i Turbo (Z 20 LET)	01/03-	Gasolina	RWD	1998	147	200	03.01-07.05	■
2.0 VXR (Z 20 LET)		Gasolina	RWD	1998	162	220	10.03-07.05	■
2.2 i (Z 22 SE)		Gasolina	RWD	2198	108	147	09.00-07.05	■